



FY 22-23 Community Engagement



44% (325/739) indicated that their annual income places them below the Federal poverty threshold for their household size

- 13% (93/739) were between 101% and 138% of the Federal poverty threshold for their family size
- 43% (321/739) indicated that their annual income places them 138% of the Federal poverty threshold for their household size





38% (569/1503) indicated they were unable to get at least one basic needs item over the past year (food, clothing, etc.)

• 62% (934/1503) indicated they were able to meet their basic needs (food, clothing, etc.) over the past year



6% (90/1618) indicated they did not have shelter

- 12% (194/1618) indicated they have shelter but it is temporary or unstable
- 82% (1334/1618) indicated they had long-term, stable housing



20% (315/1581) indicated that transportation was a barrier to getting to medical and/or non-medical appointments or work

 80% (1266/1581) indicated that transportation was not a barrier to getting things that they needed



5% (92/1741) indicated they did not have health insurance

• 95% (1649/1741) indicated they had health insurance for themselves



2% of children for whom this data was reported (32/1593) did not have medical insurance

• 98% (1561/1593) of children from whom this data was reported had medical insurance

Navigation Services

22%

Navigator provided physical goods (diapers/food/Safeway giftcard) (706/3,169) 30%

Navigator provided information about another service by sharing flyers, a website, or contact information

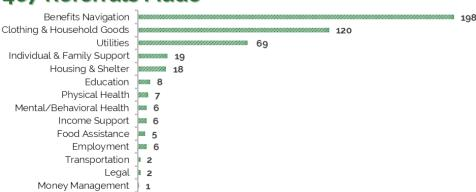
(938/3,169)

33%

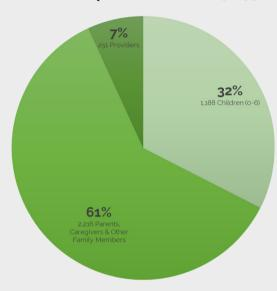
Navigator provided direct assistance such as help completing forms, researching information, or coordinating services 1,053/3,169) **15**%

Navigator provided a referral to another agency via the Unite Us platform (472/3.169)

467 Referrals Made



Total Population Served: 3,655



By Ehtnicity

White: 64%

Hispanic/Latino: **15**% Two or More Races: **12**%

Asian: 4%

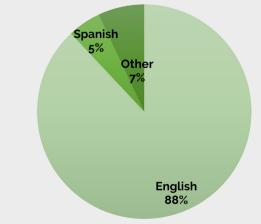
Other/Unknown: 3%

Alaska Native/American Indian: 1%

Black/African American: 1%

Native Hawaiian/Pacific Islander: 1%

Primary Language



B - 23-2182 Page 1 of 1